# Friday 17th July 2020 Please refer to Monday's power point for the 'everyday' activities.

## It's Friday challenge day!

So today is your last Maths lesson of the year!

You have a choice, to either complete the Friday challenge, or pick a Maths topic we have covered this year and create a poster that explains how the Maths works. For example you could create a poster about column addition or subtraction. Or a poster about how we multiply and divide.

You could choose shape or measures, it's up to you.

Make the poster bright and colourful, full of information, diagrams and examples. We will look at them in September

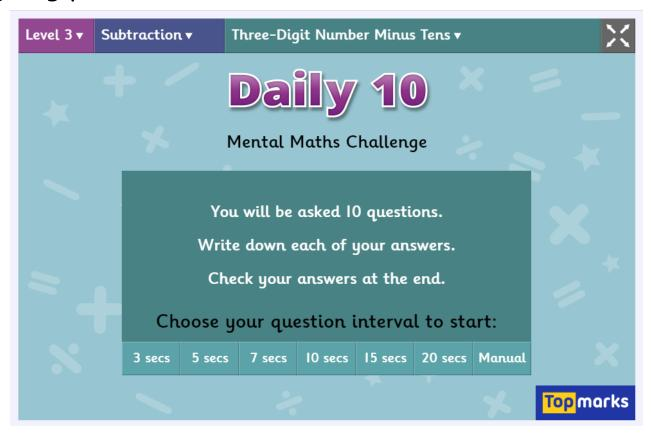
## Ten in Ten

Follow the link to your online mental maths for today. We have played this game lots in class with Mrs Wellings. You will need to set the 3 options. I have taken a screenshot to show you which ones.

- Level 3
- Subtraction
- Three digit numbers tens

Then choose the time limit at the bottom - I would suggest 5 seconds for 3 star, 7 seconds for 2 star and 10 seconds for 1 star.

\*\*\* If you want to make it more of a challenge try giving yourself less time.



# Challenge time !!!



Please remember that these challenges are for all ages, roughly challenges 2 to 4 ish are aimed at Year Three. Have a go, do what you can with your family.

#### Challenge 1

30 cakes are arranged in an array. Some of the cakes are hidde



How many cakes are hidden?

#### Challenge 2

Work out the missing numbers.

$$10 \times 2 = 5 \times \bigcirc$$

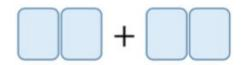
$$10 + 2 = 5 + \triangle$$

#### Challenge 3

Danni has these four digit cards.




Danni uses all four cards to make two 2-digit numbers. She then adds the two numbers together.



What is the greatest total she can make?

#### Challenge 4

Sonny buys 2 pencils and 3 rulers.



Each pencil costs 69p.

Sonny pays with a £5 note and receives £1.07 change.

How much does a ruler cost?

# Answers and certificate

Well done for making it to the end of the Year! You and your families are superstars for completing what you can at the moment. I hope to see you all back in September!





# Friday 17th July: Last Day of Term

Last day until SUMMER!!

# Today's story ...



https://www.storylineonline.net/books/garbage-barge/

# Activity 1

### **Code Breakers**

Your job this summer is to become a Secret Agent. The words below are written in code. Break the code using the information below. Find the letter from the code word on the top row and swap it for the letter below it. What hidden words are being spelled?

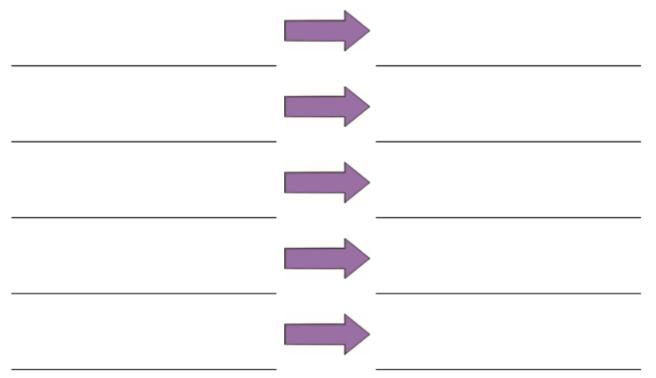
а	b	С	d	e	f	g	h	i	j	k	l	m	n	0	р	q	r	s	t	u	v	w	х	y	z
z	t	е	f	р	u	k	j	α	o	m	y	h	i	С	s	d	l	r	b	v	×	q	g	n	w

jeejpnbc ejpnbnjy nkejsbiyb

rntsisl oifxmb tfnrq

iypzcs tscibmc

Can you use the boxes information above to make your own code words? Ask an adult to try and decipher them. Which top secret words have you hidden?



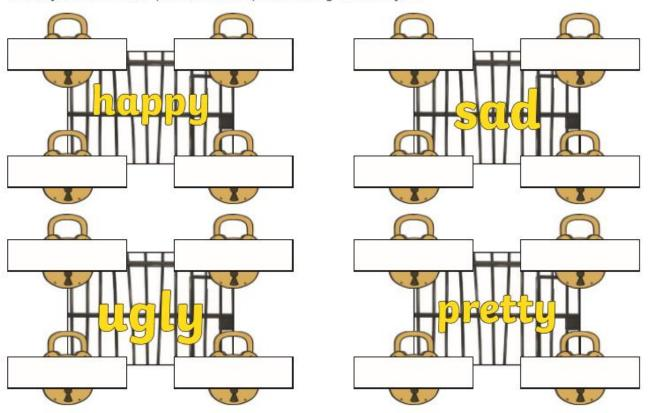




# Activity 2

#### Jailbreak

All of these dull adjectives have been put into jail for boring teachers to sleep! Can you think of four new adjectives for each word which mean the same thing but are far more exciting? Write one adjective on each padlock to keep the boring word in jail.




Pick your favourite adjective from each prisoner and write one sentence containing each below.





# Activity 3

## My Favourite Memories from This Year!



## Answers

#### Code Breakers

opposite

library

answer

position

breathe

impossible

build

#### Jailbreak

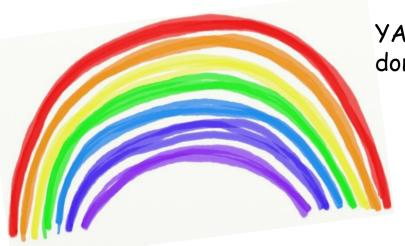
Examples of adjectives which could be written:

Happy: cheerful, merry, jolly, joyful, pleased, delighted, satisfied, glad, content.

Sad: unhappy, sorrowful, downcast, miserable, down, despondent, glum, blue.

**Ugly**: unpleasant, horrible, vile, appalling, gruesome, offensive, foul, rotten.

Pretty: attractive, lovely, good-looking, delightful, nice, fair, beautiful, glamorous.



YAY!!!! We made it! Well
done to EVERYONE for
getting to the end of
this year!
You should all
be so proud of
yourselves, we are very
proud of you and your

families. Take care over the summer, be kind to each other, find the fun in everything you can do and most importantly stay safe!

On the next page are a few ideas of ways you can celebrate the end of the school year - something we would have been doing together. Find some time today or at the weekend to celebrate the end of Year 3 - you have earnt it!

Have a good summer Year 3 and we will see you in September!

Love Mrs Wellings, Mrs Faber and Mrs Musgrove xxx





https://www.thespruce.com/ho st-a-beach-party-1197486

#### **Beach Party**

Have an indoor or outdoor beach themed party to celebrate the upcoming summer. If you can get out the sand, pool and swimsuit and enjoy some beach themed fun for the day. There is a link to help you with ideas of games and set ups for a beach inspired party day.

#### Camping Party

If you have a tent you could pitch it up in your house or garden (if you don't just use bedsheets and chairs) and tell stories about your time in year 3, make shadow puppets using torches and maybe make some s'mores.



#### Summer Bucket Lists

Now I know this year might be a little different but try to think of all the things yu would like to do over the summer and write them down. Bucket lists are a good way of making sure you do more of the things that really matter.